

OUTDOOR WALL LAMP E 207



Please read instructions before commencing installation and retain for future reference.

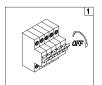
SPECIFICATIONS:

- Fitting: ALUMINUM+PC
- Lamp type: LED 10W 3000K Lamps and gears excluded unless otherwise specified
- Protection against electric shock: CLASS I. Requires earth connection.
- Ingress Protection: IP54. Protection against harmful deposits of dust. Protected against splashing water
- Quality/Corrosive rating: QC21: Burning period: 12hrs/24hr cycle. Commercial use, indoor mainly - painted or plated metals. Not for use in corrosive environments.

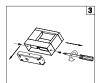


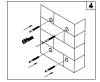
Connecting the Terminal Block

Connect main supply (brown - live, blue - neutral, green/yellow - earth) into terminal block making sure all connections are tight.

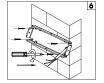






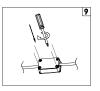


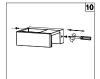
















INSTALLATION INSTRUCTIONS:

Electrical products can cause death, injury, or damage to property. Installation of this product must be carried out by a qualified electrician.

- Ensure mains supply is switched off.
- Insert masonry plugs into mounting surface.
- Fit mounting bracket onto mounting surface with self-tapping screws.
- Connect main supply wires to terminal block making sure all connections are tight.
- Fit ceiling cup onto mounting bracket with screws.
- Reconnect power.

WARNING:

This fitting must be earthed.











